THE IMPORTANCE OF MINING TO CAIRNS PAST : PRESENT : FUTURE

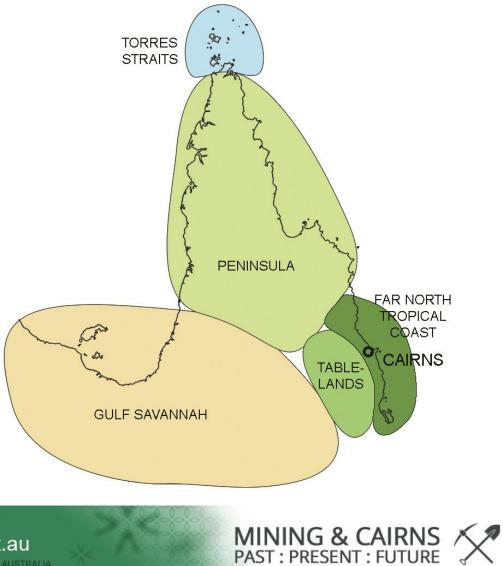


ADDRESS BY WS (Bill) Cummings | Cummings Economics



12th June 2019

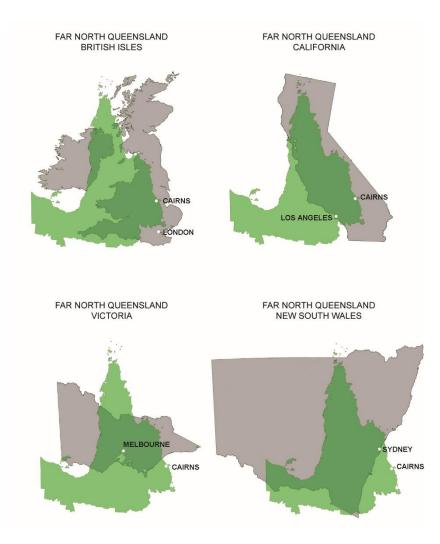
CAIRNS REGION TROPICAL : FAR NORTH QLD





2

AREA COMPARED







DEEP INTO THE TROPICS







MINING LEADS THE WAY

CAIRNS ESTABLISHED AS A PORT IN 1876 FOR NEWLY DISCOVERED MINERAL FIELDS (ALMOST 100 YEARS AFTER SYDNEY)








MINING LEADS THE WAY

RAILWAY OVER THE ESCARTMENT COMMENCED IN 1886



MINING A LEADING FORCE UNTIL 1920's





OTHER BASE INDUSTRIES DEVELOP

- TIMBER INDUSTRIES
- MARINE INDUSTRIES
- AGRICULTURE
 SUGAR ON THE COAST
 MIXED FARMING ON THE TABLELANDS





PASTORAL INDUSTRY PROBLEMS MINING TOWNS DECLINE

DEPRESSION & SECOND WORLD WAR







MINING LOW POINT IN THE ECONOMY GROSS VALUE OF PRIMARY PRODUCTION IN 1957-58

INDUSTRY	GROSS VALUE	%
CROPS	\$43,604,000	74%
LIVESTOCK	\$8,976,000	15%
FORESTRY	\$4,084,000	7%
FISHERIES	\$936 <i>,</i> 000	2%
MINING	\$1,504,000	3%
TOTAL	\$59,104,000	100%





POST WAR SURGE OF GROWTH POPULATION GROWTH

	CAIRNS CITY	REGION
1947 Census	16,644	71,606
2018 Est. Res Pop'n.	165,525	291,885





FROM 1960's THE ECONOMY REALLY STARTED TO FIRE RESOURCE BASE DEVELOPS UNDER INFLUENCE

- GROWING GLOBAL MARKETS
- TRANSPORT DEVELOPMENTS
- TECHNOLOGY SUITED TO THE TROPICS
- SUCCESS BREEDS SUCCESS

EARNINGS FROM REST OF AUSTRALIA AND OVERSEAS RISE STRONGLY





AGRICULTURE

THREE BIG BREAKTHROUGHS

- COMMERCIAL CANE HARVESTERS / BULK HANDLING
- TROPICAL (BRAHMAN) CATTLE BREEDS
- TRANSPORT & ROAD DEVELOPMENTS
 UNLOCKS SUPERIOR POTENTIAL TO GROW TROPICAL &
 OFF SEASON FRUIT & VEGETABLE

TINAROO DAM EXPANSION

FISHERIES : LARGE PRAWN RESOURCES DISCOVERED FORRESTRIES : CARIBBEAN PINE

TODAY PRIMARY INDUSTRIES ABOUT \$2BN PER ANNUM



TOURISM DEVELOPMENT

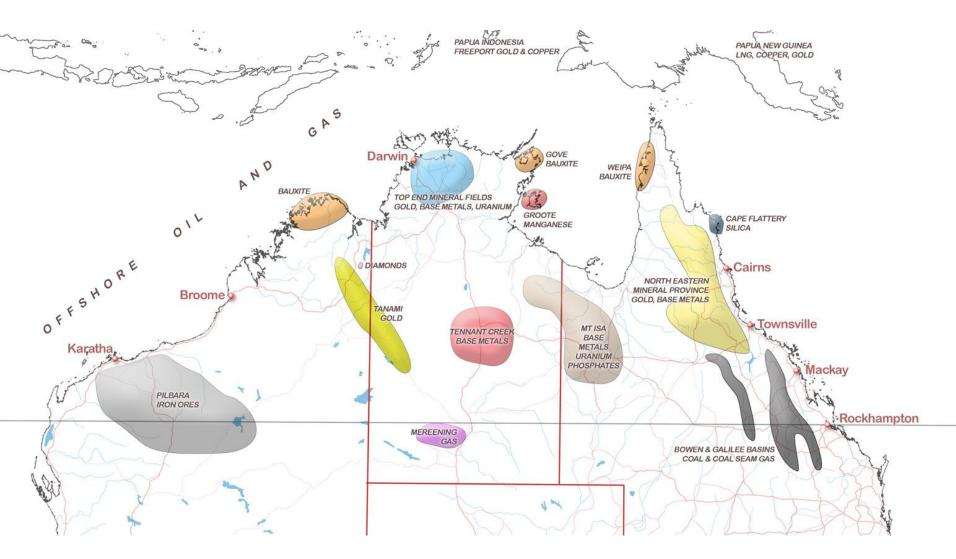
POTENTIAL OF WORLD CLASS COMBINATION AND QUALITY OF TOURISM RESOURCES REALISED

TODAY EARNING ABOUT \$3BN PER ANNUM





MINING ROLE IN UPSURGE SINCE 1960's





MINING & CAIRNS



MINING PRODUCTION A CONSTANT BUT VARIABLE FACTOR

VALUE OF MINING PRODUCTION, TROPICAL NORTH QUEENSLAND 1,200 1,000 800 600 400 200 0 1987/88 1988/89 1992/93 1993/94 1996/97 1998/99 1999/00 2000/01 2001/02 2003/04 2004/05 2005/06 2007/08 2008/09 2009/10 2010/11 2011/12 2012/13 2013/14 2015/16 1986/87 2006/07 2016/17 1982/83 1983/84 1984/85 1985/86 1989/90 1990/91 1991/92 1994/95 1995/96 1997/98 2002/03 2014/15

Source: QLD Department of Mining & Energy.

S.net.au





MINERAL PRODUCTION & SALES 2016/17

	PRODUCTION \$M	SALES \$M
BAUXITE	\$1,195	\$808
SILICA	\$52	\$51
GOLD	\$3	\$3
OTHER	\$4	\$4
TOTAL	\$1,254	\$866





MINING SUPPLY GENERAL CARGO SERVICE OUT OF CAIRNS



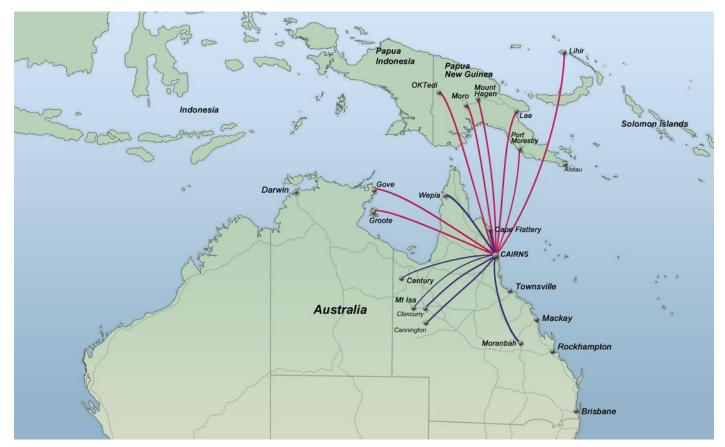
Note: Since preparation of this map, the shipping service Cairns Freeport has ceased.







MINING RELATED AIR SERVICES OUT OF CAIRNS



WORKFORCE FIFO, CORPORATE TRAFFIC, SERVICES & CONTRACTOR TRANSFERS, FREIGHT





THE FUTURE



WORKFORCE FIFO, SORPORATE TRAFFIC, SERVICES & CONTRACTOR TRANSFERS, FREIGHT





THE IMPORTANCE OF MINING TO CAIRNS PAST : PRESENT : FUTURE



www.cummings.net.au



12th June 2019